

## Windows regional settings affecting the Jazzit templates (rounding, date presentation)

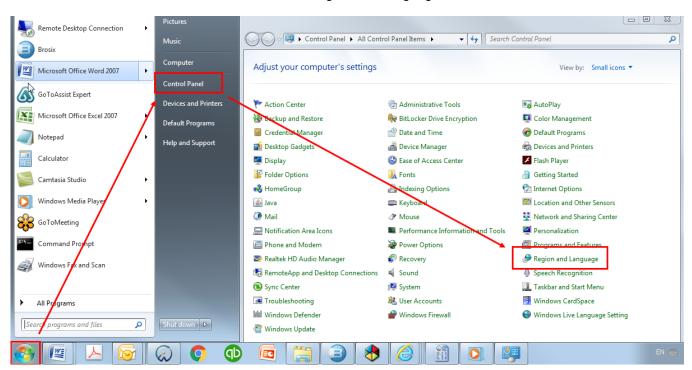
Note: This document is no longer being actively updated. Please see the following links for the most up to date information https://www.jazzitsupport.com/Downloads/DownloadSupport/9

Correct Windows regional settings ensures that the Jazzit templates appear and function correctly. Incorrect regional settings may cause issues with:

- **Rounding** If the regional settings are not set correctly, it may cause the rounding to continually be in a recalculate position.
- **Date presentation** The date in Jazzit letters will looks different than what is expected. Typically, the date is presented as month, day, and year (ex: September 30, 2017), however the date may appear differently (ex: September-30-17)
- **Negative values** Negative numbers can be displayed in brackets or using a dash symbol. For example "\$(50.00)" or "\$-50.00". The default presentation for Jazzit templates is with brackets "\$(50.00)".

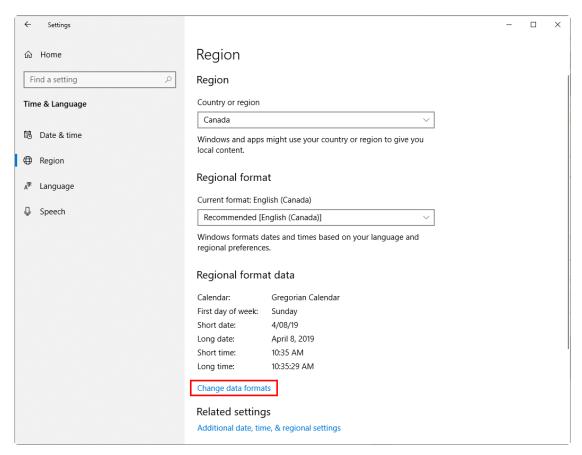
## **Changing Long Date format**

In Windows 7 click Start button > Control Panel > Region and Language



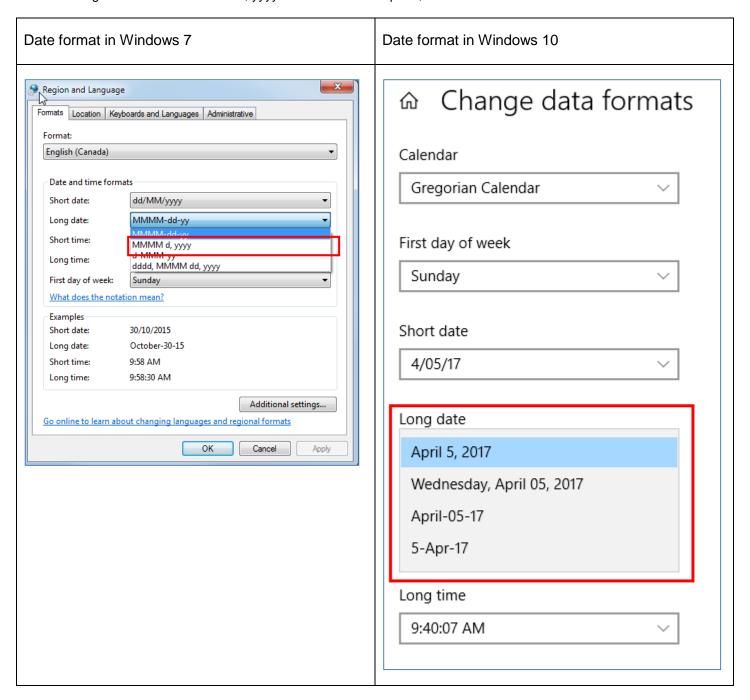


## In Windows 10 click Start button > Settings > Time & Language > Region > Change data formats





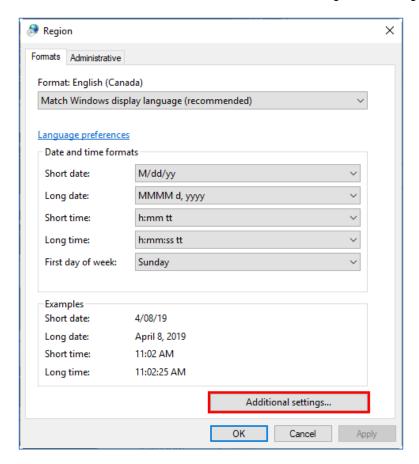
Set the Long date format to MMMM d, yyyy in Windows 7 or April 5, 2017 in Windows 10





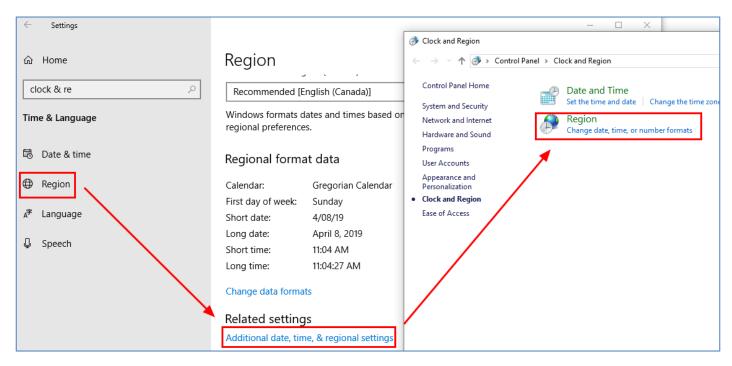
## **Changing Number and Currency format**

In Windows 7 click Start button > Control Panel > Region and Language > Additional settings...





In **Windows 10** click Start button > Settings > Time & Language > Region > Additional date, time, & regional settings > Region > Additional settings





Ensure the Numbers tab and Currency tab are using the settings below.

